Running head: Individual differences in affective touch

Individual differences in affective touch: Behavioral inhibition and gender define how an interpersonal

touch is perceived

Harjunen, V. J.<sup>12</sup>, Spapé, M.<sup>4</sup>, Ahmed, I.<sup>13</sup>, Jacucci, G.<sup>13</sup>, Ravaja, N.<sup>15</sup>

1. Helsinki Institute for Information Technology, Aalto University

2. Department of Social Research, University of Helsinki

3. Department of Computer Science, University of Helsinki

4. Department of Psychology, Liverpool Hope University

5. Aalto University, School of Business

Corresponding author:

Ville J. Harjunen, email: <u>ville.harjunen@helsinki.fi</u>, tel: +358 504922807, address: Helsinki Institute for Information Technology, Aalto University, Otaniementie 19-21, 02150 Espoo, Finland

## Individual differences in affective touch

# Highlights

- Facial expressions affect touch perception and post-touch orienting response
- Behavioral inhibition moderates the effect of expressions on touch perception
- The influence of BIS on affective touch perception differs depending on gender

## 1 ABSTRACT

2 Receiving a tender caress from a caregiver or spouse reduces stress and promotes emotional well-3 being, but receiving the same caress from a stranger makes us feel uncomfortable. According to recent neurophysiological findings, we not only react differently to the invited versus uninvited touch but also 4 5 perceive the touch differently depending on context. A virtual reality experiment was conducted to 6 investigate whether individual differences regarding behavioral inhibition system (BIS) and gender 7 contribute to this affective touch perception. Touch perception was measured directly using self-reports and indirectly using the touch-related orienting response. The results showed that touch perception 8 depended on the emotional expression of the virtual agents. High-arousal approach-related (happiness, 9 10 anger) and avoidance-related (fear) expressions increased self-reported touch intensity, while happiness 11 reduced the orienting response to touch. Moreover, interpersonal differences in behavioral inhibition and 12 gender played distinct roles: BIS sensitivity in males was associated with stronger affective touch 13 perception, particularly with high-arousal emotions whereas in females BIS sensitivity did not affect 14 touch perception. The results suggest that individual differences that are related to preferences regarding 15 tactile communication also determine how touch is perceived.

16 Keywords: interpersonal touch, touch perception, orienting response, facial expressions, BIS

#### 17 **1. INTRODUCTION**

18 Decades of social-psychological research demonstrate the remedial power of human touch: being 19 touched reduces stress (Ditzen et al., 2007), promotes relationship satisfaction (Gulledge, Gulledge, & 20 Stahmannn, 2003) and enhances prosocial behavior (Gueguen & Fischer-Lokou, 2003; Crusco & Wiezel, 21 1984). However, not every touch is considered pleasing or calming. Uninvited physical contact is rarely 22 reciprocated with acts of kindness, but rather experienced as an offensive breach of one's personal space 23 (Sussman & Rosenfeld, 1978). One of the critical differences between touch and communication in the 24 visual or auditory modalities is that it requires a very close distance between interactants. Perhaps due to 25 this intimacy, the occurrence of tactile communication is particularly dependent on situational and 26 individual norms (Remland, Jones, & Brinkman, 1995). 27 Research on individual differences has consistently shown that characteristics related to social

28 tolerance are of particular importance when it comes to physical contact. Social anxiety, for example, is 29 marked by a tendency to avoid interpersonal proximity and by feelings of discomfort when touched by 30 others (Wilhelm, Kochar, Roth, & Gross, 2001). Moreover, our social environment creates multitudes of 31 gendered norms when it comes to physical contact. For example, in Western cultures heterosexual males 32 have been shown to avoid touch while interacting with same-sex partners (Roese, Olson, Borenstein, 33 Martin, & Shores, 1992). Violation of this norm, particularly for persons with homophobic tendencies, 34 causes aversive feelings (Floyd, 2000) and can remove the effects of touch on generosity (Dolinski, 2010). 35

The context of touch—that is, who touches whom and when—may thus result in differential affective outcomes, but recent neuropsychological findings suggest a touch could actually *feel* different depending on the context. For instance, a recent fMRI study found that the primary somatosensory cortex of heterosexual males responded differently depending on whether they believed they were being touched sensually by a man or woman (Gazzola et al., 2012). Similarly, recent studies found that emotional stimuli can alter somatosensory processing (Montoya et al., 2005; Sel, Forster, & Calvo-Merino, 2014; 42 Spapé, Hoggan, Jacucci, & Ravaja, 2015). Thus, the social-emotional context of a touch defines what a
43 touch is felt like, and the same touch could feel stronger or weaker depending on surrounding affective
44 cues. This modulatory effect can be labeled "affective touch perception."

Most studies investigating affective touch perception (e.g., Montoya et al., 2005; Sel et al., 2014) 45 46 have presented the tactile and emotional stimuli originating from independent sources: a participant is 47 shown pictures meant to elicit emotion while the researcher touches his or her arm with a tactile device or 48 hand. In real interpersonal touch, however, emotional and tactile stimulation are situated in the same 49 person, who, for instance, smiles when reaching out to touch the recipient. In this case the emotional cues 50 are perceived as an inevitable part of the tactile message as both communication channels originate from 51 the same embodied source. Along with other bodily cues, facial expressions may be of particular 52 importance when it comes to touch, as they inform the recipient of the sender's behavioral intentions 53 (Adams, Ambady, Macrae, & Kleck, 2006). An angry expression, for instance, communicates hostile 54 intentions, with a tendency to approach and harm the emotional target, while a fearful face implies a 55 withdrawal tendency to keep distance from the target (Marsh, Ambady, & Kleck, 2005). It seems likely, 56 therefore, that expressions would have a particularly pronounced effect on affective touch perception 57 given that touch is strongly tied to physical proximity. Indeed, recent study by Ellingsen et al. (2014) 58 showed that (static images of) smiling faces increased, whereas angry faces reduced, pleasantness of concomitant touch. 59

Numerous lines of research on other perceptual modalities suggests also that facial expressions can critically affect basic perception of a stimulus (cf. Vuilleumier, 2005). For instance, the mere presence of a fearful face has been shown to potentiate attention and facilitate subsequent visual perception (Phelps, Ling, & Carrasco, 2006). This affective modulation has been suggested to arise from increased neural communication between visual cortical areas and emotion-related subcortical structures (Vuilleumier & Pourtois, 2007). Interestingly, the peripheral organs, such as the heart, also take part in enhancing the perception (Bradley, 2009). For example, presenting a threatening emotional cue results in 67 brief cardiac deceleration, also called a cardiac orienting response (OR; Bradley, Lang, & Cuthbert, 68 1993). Cardiac orienting has been related to biological processes involved in extracting information from the environment and is thus used as an index of enhanced sensory intake (cf. Bradley, 2009). 69


70 The degree to which affective cues affect perceptual processing has been shown to vary as a 71 function of individuals' characteristics (Smolewska, McCabe, & Woody, 2006). Traits related to negative 72 affectivity have especially been associated with facilitated sensory processing in response to emotional 73 cues (for review see Aron, Aron, & Jagiellowicz, 2012). One of these traits is behavioral inhibition 74 system (BIS) sensitivity, which reflects cross-individual variation in neurobiological systems motivating 75 avoidance of negative and painful experiences (Carver & White, 1994; Fowles, 2000). People with high 76 BIS sensitivity show heightened cardiac OR in response to negative and emotionally arousing visual 77 stimuli (Balconi, Falbo, & Conte, 2012) and perceive sad and angry expressions as more sad and hostile 78 than persons with low BIS sensitivity (Knyazev et al., 2008).

79 Also, the gender of the receiver is of particular importance when it comes to affective touch 80 perception. As already noted, gender has a strong effect on the preferences regarding interpersonal touch. 81 However, it has also been shown to influence the way a person extracts information from facial 82 expressions (Montagne, Kessels, Frigerio, de Haan, & Perrett, 2005). A meta-analytic review by McClure 83 (2000) showed that females are overall more sensitive to perceive emotional facial cues. Therefore, it can 84 be concluded that the perceiver's gender as well as motivational tendencies can be considered as relevant 85 individual-level factors involved in affective touch perception.

#### 1.1 Present study 86

87 The purpose of the current study was to investigate whether individual characteristics and 88 emotional expressions influence the perception of interpersonal affective touch. We utilized an immersive 89 virtual reality (VR) paradigm to measure affective touch perception in the context of an emotionally 90 expressive virtual character (VC). Haptic technology was used in order to provide the illusion that,

- 91 following a facial emotional expression, the VC touched the participant. This novel methodological
- 92 approach allowed us to control for visual (reaching gestures, facial dynamics) and haptic (tactile location,
- 93 intensity) aspects without compromising the ecological validity of the touch experience (Blascovich,



- 94 Loomis, Beall, Swinth, Hoyt, & Bailenson, 2002).
- 95 Figure 1. Experimental setup. A head-mounted display presented visual stimuli. A hand-96 tracking device underneath a glass table allowed participants to move their virtual hand in synchrony with 97 their real hand. The tactile glove, presented at right, delivered vibrotactile and mechanical stimuli.

98 Supporting the notion of affective touch perception, we expected that emotional expressions 99 would change how touch was experienced in terms of its intensity and pleasantness as well as cardiac OR. 100 More specifically, we expected that a touch preceded by a VC's angry facial expression would be rated as 101 less pleasant and more intense compared to other facial expressions. Furthermore, we investigated 102 whether individual differences contributed to the affective touch perception. Taking into account the fact 103 that high-BIS persons perceive angry faces as more hostile compared to low-BIS persons (Knyazev et al., 104 2008), we expected that high-BIS persons would rate touch preceded by angry expression as less pleasant 105 and more intense and show more enhanced touch-related OR compared to low-BIS persons. Finally, 106 given that males show usually more aversion of same-sex touch (Roese, et al., 1992) we assumed males to 107 rate male VC's touch as less pleasant and more intense especially when accompanied by negative 108 expressions.

#### 109 2.1 Participants

110 The sample consisted of 41 (19 female) Finnish undergraduates. They were right-handed, with no 111 history of neurological or psychopathological disorders (or other acute health issues) and had normal or 112 corrected eyesight. Before signing informed consent, participants were informed of the content and 113 purpose of the study, as well as their rights to withdraw from the study at any moment without any 114 negative consequences. At the end of the experiment, each participant received  $40 \notin$  in compensation for 115 their time. Data from two participants (both females) were excluded from analysis due to technical 116 complications with the ECG recordings. The resulting gender groups had a similar age range (females: 117  $25.88 \pm 3.96$ , and males:  $24.86 \pm 3.99$ ). The study followed the guidelines of the National Advisory Body 118 on Research Ethics in Finland and was approved by the Research Ethics Committee of X University.

#### 119 **2.2 Procedure**

120 After filling out the personality questionnaire, participants were seated at a desk equipped with a 121 glass table and assisted in putting on a head-mounted display (HDM) and tactile glove. Within VR, they 122 could see a 3-D model of their right hand resting on a table with a green area to the left of their hand (see 123 Figure 2, Panel A). As they touched the area, the VC appeared, wearing a neutral expression (B). The 124 emotional expression animation only started (C) after participants moved their hand forward to a blue cue. 125 Then, after a randomized interval of 1 to 3 s, the VC reached out and, 1 s later, touched the participant's 126 hand (D), at which time tactile stimulus was delivered. The VC remained in view for another 1 s after 127 which participants were instructed to get ready for the next trial or to answer (in the first 20 trials of each

- 128 block) a short questionnaire. There were 100 trials per block, and five blocks with breaks in between. The
- 129 experiment took ca. 90-120 minutes.

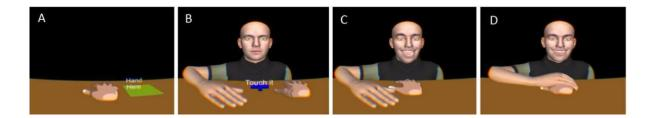


Figure 2. Experimental paradigm. VC was shown expressing an emotion before touching
participant's virtual hand.

## 132 2.3 Stimuli and apparatus

Unity 3D 4.5.4 software (Unity Technologies, San Francisco, CA), operating on a PC running
Windows 7, was utilized to present stimuli and collect responses. Visual stimuli were presented via a
head-mounted display (Oculus Rift Developer Kit 2, Oculus VR Inc., Irvine, CA), which uses head
tracking and stereoscopic cues to provide an immersive VR experience.

#### 137 2.2.1 Emotional expressions

138 Animations of facial expressions of six basic emotions (Ekman & Friesen, 1976) were captured 139 by recording a professional actor's 5 s enactments using Faceshift software (Faceshift AG, Zurich, 140 Switzerland) and a Microsoft Kinect (Microsoft Kinect for Xbox 360, Redmond, WA, USA) depth 141 camera. The obtained depth parameters were projected onto a 3-D male model to create four unique 4 s 142 animations (with neutral onset expression) for 7 (anger, fear, happiness, surprise, disgust, sadness, and 143 neutral control) expressions. The resulting set of animations was prevalidated measuring recognition 144 accuracy of 12 participants who watched and classified the animations. Expressions were overall well recognized with happy (94.64%), surprised (86.36%), neutral (80.06%), and sad (78.30%) expressions 145 146 having the highest recognition rates and angry (71.43%) and disgust (55.36%) having the lowest ones.

Five emotional expressions were then used in the present experiment (angry, fearful, sad, happy andneutral).

149 2.2.2 Interpersonal touch

150 A custom-designed tactile glove was used to establish a sense of one's own hand in virtual space (see Figure 1). To do this, the participant's right hand was placed on top of a glass table and tracked using 151 152 a Leap Motion (www.leapmotion.com) controller placed 16 cm below. Furthermore, the glove enabled 153 the tactile aspects of simulated interpersonal touch using two types of touch, vibrations and pressure. 154 Vibrations (similar to Spapé et al., 2015) were produced using two TEAX14 C02-8 audio exciters 155 (Tectonic Elements Ltd., Cambridge, United Kingdom, www.tectonicelements.com) placed dorsal to the 156 middle of the metacarpal bones of participant's right hand. The vibration was labeled as *soft* at square 157 wave frequency of 35Hz and hard at 100Hz. Mechanical pressure (similar to Wang, Quek, Tatar, Teh, & 158 Cheok, 2012) was produced using a servo motor stretching two elastic tapes over the volar of the hand. 159 Pressure was *soft* when a pulling lever (see Figure 1, right panel) rotated 120 degrees and *hard* when 160 rotating 180 degrees. Both touch stimuli lasted 0.5 s. Finally, a masking sound was played throughout the 161 experiment to prevent bias due to auditory cues.

#### 162 **2.3 Self-report measures**

163 2.3.1 Personality

Individual differences in defensive motivational system were measured using the BIS/BAS scale developed by Carver and White (1994). The scale consists of four subscales from which only the BIS scale was used. Participants responded the items using a 4-point Likert scale (1 = *very false for me*, 4 = *very true for me*). The Cronbach's alpha for the BIS scale was .80.

#### 168 2.3.2 Questionnaires concerning visual and tactile experience

Three separate questionnaires were used to measure participants' tactile and visual (avatar's
expression) experience, and emotion recognition. The questionnaires were separated between blocks in

171 order to avoid confusion regarding the target of the items. In each block, only the first 20 trials ended with 172 a questionnaires. In the first block, items concerned pleasantness and intensity of the VC's facial 173 expression (e.g. "Was the emotional expression pleasant/intense/humanlike?"), with participants 174 indicating their agreement on continuous Likert scales (1: "not at all", 5: "very much"). In the second 175 block, participants were instructed to evaluate the tactile sensation using items concerning pleasantness, 176 intensity and naturalness of the touch (e.g. "Was the touch pleasant/intense/humanlike?"). Pleasantness 177 ratings were used to index the hedonic value of the tactile stimulus whereas intensity were used to 178 measure the stimulus magnitude. The approach to measure tactile sensation was equivalent to that used in 179 Ellingsen et al. (2014). In the last three blocks, in the end of first 20 trials, participants were instructed to 180 select the adjective that best described the avatar's emotion (angry, happy, sad, afraid or neutral). This 181 five-alternative forced-choice item was used as the measure of emotion recognition.

#### 182 **2.4 Physiological measures**

183 Disposable ECG electrodes (H93SG, size: 42 mm × 24 mm, Covidien/Kendall, Minneapolis, 184 MN) were placed at the upper sternum (manubrium) and the second-lowest left-hand rib. ECG was 185 recorded and digitized at 1000 Hz sample rate using a QuickAmp (BrainProducts GmbH, Gilching, 186 Germany) amplifier. Preprocessing was carried out using MATLAB to detect R-peaks and interpolate 187 these to interbeat interval (IBI). Thus obtained continuous IBIs were segmented into 9 s epochs, with time 188 locked to touch onset and including 4 s of baseline activity. Temporal localization of the OR was based 189 on visual inspection of the grand average (across conditions) evoked IBI response, suggesting an average 190 latency between 1 and 3 s, in accordance with the literature (Bradley, 2009). Individual trial-based ORs 191 were then calculated by detecting the local maximum in the interval of 1-3 s following tactile stimulus 192 onset (see supporting materials for further details).

## 193 **2.5 Design**

Each of the five experimental blocks comprised five randomly ordered repetitions of each trial type obtained by crossing the two touch types (vibration, mechanical pressure) x the two intensity levels

196 (low, high) x the five emotional expressions (anger, fear, sadness, happiness and neutrality). The 197 perception of VC's expression was first investigated by using four full-factorial repeated measures 198 ANOVAs with touch type, touch intensity and emotional expressions as factors and self-reported 199 expression intensity, naturalness, and pleasantness as dependent variables. The affective touch was then 200 investigated by using four repeated measures ANOVAs in which self-reported touch intensity, 201 naturalness, pleasantness and post-touch OR were set as dependent variables. Given that cardiac OR tends 202 to be subject to habituation (Bradley, 2009), additional factor of phase (500 trials divided to three levels 203 each consisting from 167 to 166 trials) was included in the model when predicting ORs. To further 204 specify the effects of emotional expression, planned pairwise comparisons between emotional expressions 205 and the neutral control were conducted.

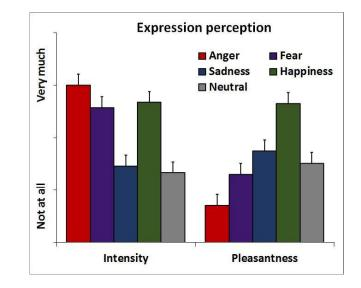
206 To investigate individual differences, we analyzed cross-level interactions between expressions 207 and subject-level factors (BIS and gender) using multilevel linear modeling (MLM). MLM was conducted 208 according to established guidelines of Tabachnick and Fidell (2007) using the mixed models as 209 implemented in SPSS 22.0. The use of MLM allowed us to investigate the cross-level interaction of 210 expression and BIS without violating the assumption of homogenous regression slopes. We ran three 211 separate mixed models for each outcome variable (intensity, pleasantness and OR). Each model included 212 the main effects of expression, touch type, intensity, gender and BIS as well as the interaction effects of 213 expression, gender and BIS. At this point the interaction terms of stimulus intensity and touch type were 214 not estimated unless they significantly interacted with the expression in a preceding ANOVA model. We 215 further investigated the interactions using a simple slope approach (Preacher, Curran, & Bauer, 2006). A 216 categorical condition variable defined by the (five expressions x two touch types x two intensity levels = ) 217 20 within-subject condition combinations was set as the repeated measure. The intercept was then 218 specified as a random effect. No random slopes were included. Based on the Schwarz's Bayesian 219 criterion, scaled identity covariance structure was selected for the repeated measures while the structure

for random effects was set to variance components. Finally, all predictors and outcome variables werestandardized.

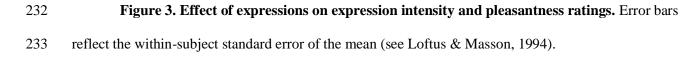
#### 222 **3. RESULTS**

## 223 **3.1 Validation of VC's expressions**

Before analyzing the results, we validated the emotional expressions by evaluating the recognition accuracy. Recognition performance was generally high, with 87% of cases accurately classified. Females had overall higher recognition accuracy (91 ± 14 %) than males (84 ± 12 %), F (1, 37) = 5.08, p = .03. Also, some of the expressions were recognized significantly better than the others F (4, 152) = 12.57, *p* < .001. Bonferroni adjusted post hoc test revealed significantly (*p*s < .001) lower recognition for sad (72 ± 20 %) compared to neutral (91 ± 14 %), angry (90 ± 20 %), fearful (88 ± 17 %), and happy (96 ± 13 %) expressions.







To see how VC's emotion affected evaluations of expression pleasantness and intensity, we conducted a set of three repeated measures ANOVAs with emotional expression as factor and intensity and pleasantness ratings of avatar's *expression* as measures. Emotional expression affected participants ratings of intensity, F (4, 152) = 51.62, p < .001,  $\eta_p^2 = .58$ , and pleasantness, F (4, 152) = 45.82, p < .001,  $\eta_p^2 = .55$ . Bonferroni adjusted post hoc tests revealed that participants perceived angry, fearful and happy expressions as more intense than sad and neutral expressions (ps < .016). Angry expressions were perceived as least pleasant (all ps < .001) whereas happy and sad expressions were rated as most pleasant (ps < .01). Figure 3 (left panel) shows the means and within-subject standard errors of each expression category.

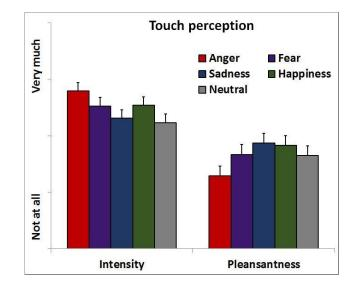
## 243 **3.2 Affective touch perception**

In order to investigate how touch perception was affected by its physical and emotional aspects, three repeated measures ANOVAs were conducted with touch type, stimulus intensity and emotional expression as factors and self-reported intensity, pleasantness and naturalness as measures.

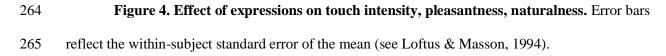
## 247 3.2.1 Effects of expression, stimulus type, and intensity on self-reported tactile perception

As expected, stimulus intensity affected reported intensity, F (1, 38) = 43.18, p < .001,  $\eta_p^2 = .53$ , and pleasantness, F (1, 38) = 10.38, p = .003,  $\eta_p^2 = .22$ , but not naturalness, p = .41. Thus, participants indeed made predictable assessments regarding the touch itself, with high stimulus intensity eliciting higher reported intensity but lower pleasantness. Also the touch type affected reported intensity, F (1, 38) = 6.02, p = .019,  $\eta_p^2 = .14$ , naturalness, F (F (1, 38) = 65.44, p < .001,  $\eta_p^2 = .63$ ), and pleasantness F (1, 38) = 144.52, p < .001,  $\eta_p^2 = .79$ . These comparisons revealed that the pressure was rated as more humanlike, pleasant and intense than the vibration.

More interestingly, emotional expression also affected reported touch intensity, F (1.96, 74.49) = 8.65, p = .00045,  $\eta_p^2 = .19$ , and pleasantness, F (2.98, 113.07) = 6.91, p = .00027,  $\eta_p^2 = .15$ , establishing evidence for affective touch perception (see Figure 4). To further specify the effects, planned comparisons were conducted, revealing higher intensity reports after anger, fear and happiness (ps < .05), but not after *sadness* (p > .36). The same comparisons for ratings of pleasantness, however, revealed that anger resulted in lower ratings (p = .005) whereas happiness resulted in higher ratings (p = .038). No other significant differences in pleasantness were found (ps > .091). Also, no significant two-way or three-way interactions were found between emotional expressions, touch type and stimulus intensity (ps > .15).



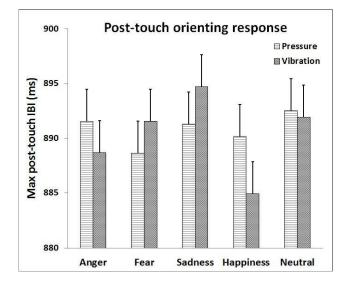
263



Although VC's expressions significantly affected the touch perception, comparison of the effect sizes revealed that touch ratings were more strongly affected by the tactile features ( $\eta_p^2 s < .79$ ) than by VC's emotional expression ( $\eta_p^2 s < .19$ ) whereas the ratings of expression were strongly influenced by VC's emotion ( $\eta_p^2 s < .58$ ). The findings demonstrate that participants correctly evaluated items depending on their target category (touch vs. expression).

271 3.2.2 Effect of expression on post-touch OR

In order to investigate how facial expressions affected touch-related OR, a repeated measures ANOVA was conducted with phase, touch type, stimulus intensity and emotional expression as factors and maximum interbeat interval (OR) as a measure. The effect of phase was not significant, F (1.27, 48.19) = 2.07, p = .13, indicating no habituation effect in the ORs. Also, no main effects of touch type or 276 stimulus intensity were found (ps > .59). However, as expected, expressions differently influenced the OR, F (4, 152) = 4.42, p = .002,  $\eta_p^2 = .10$ , but an interaction of expression and touch type was also found, 277 F (4, 152) = 4.78, p = .001,  $\eta_p^2 = .11$ . To better understand this interaction, the ANOVA model was next 278 279 calculated separately for each touch type. Expression significantly affected ORs evoked by vibrations, F  $(4, 152) = 8.67, p < .001, \eta_{p}^{2} = .19$ , but not by pressure, F (4, 152) = 1.24, p = .30. Further bar graph 280 analyses revealed that, in the context of vibration, the OR was lowest in the happy and highest in the sad 281 282 condition, with neutral, fearful and angry in between (see Figure 5). No other significant interactions were 283 found (ps > .08).



284

287 **3.3 Individual differences in affective touch** 

288 3.3.1 Effect of BIS and gender on self-reported tactile perception

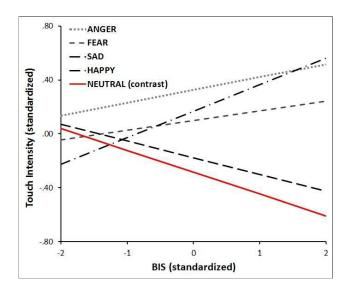
```
289 Preliminary personality level analyses revealed that females scored higher in BIS sensitivity
```

- 290 (20.71 ± 3.55) than males (17.45 ± 3.85), t(37)=2.70, p = .01. Affective touch perception was expected to
- 291 differ depending on the receiver's BIS sensitivity and gender. In order to investigate this, two mixed
- 292 linear models (one for intensity and another for pleasantness) were conducted with touch type, stimulus

**Figure 5. Interaction of expression and touch type on post-touch orienting response.** Error

bars reflect the within-subject standard error of the mean (see Loftus & Masson, 1994).

293 intensity, expressions and gender as factors and BIS as the covariate. The results revealed a significant 294 interaction of expression, BIS and gender when the pleasantness ratings were predicted, F(5, 141.59) =295 2.79, p = .019. To better understand this interaction, the model was next calculated separately for males 296 and females. The effect of expressions on touch pleasantness was significantly moderated by participants' 297 BIS ratings in females, F (4, 313) = 6.46, p < .001, but not in males (p = .75). However, further inspection 298 of the data revealed a single case with extremely low BIS rating (-3.10 SD from the females' BIS mean). 299 After removing the case no interaction was found between the expression and BIS (p = .61), suggesting 300 that the effect was caused by the outlier.



301

Figure 5. Interaction of expression and BIS on touch intensity ratings in males. Separate
 regression slopes were calculated using the MLM estimates of the fixed effects. Neutral condition was
 used as the contrast. Touch intensity and BIS were both standardized.

A three-way interaction of expression, BIS and gender was also found when predicting the intensity ratings, F (5, 141.59) = 7.34, p = .000004. Again, the MLM model was next calculated separately for males and females to better understand the interaction. The BIS significantly moderated the effect of expressions on touch intensity ratings in both males, F (4, 408) = 2.75, p = .028, and females, F (4, 313) = 6.10, p = .000098. In females, However, the effect was again non-significant after filtering out

310 the case with extremely low BIS ratings (p = .96). A simple slope technique (Preacher et al., 2006) was 311 used to further investigate the nature of the interaction in males. This was done by plotting separate 312 regression slopes for each expression condition while varying the value of standardized BIS. As 313 demonstrated in the left panel of Figure 5, high-BIS males rated the touch as less intense when receiving 314 the touch from the sad or neutral VC than when being touched by a fearful, happy or angry VC. 315 3.3.2 Effect of BIS and gender on cardiac OR 316 Finally, another MLM was conducted in order to investigate the effect of BIS sensitivity and 317 gender on post-touch OR. Tactile stimulus type, stimulus intensity, facial expressions and gender were set 318 as factors and BIS as the covariate. Given that touch type significantly interacted with expression when 319 predicting OR, the interactions of touch type, BIS, gender, and expression were now included in the 320 model. Males were found to respond to the touch with more enhanced ORs ( $959.01 \pm 138.33$  ms) than 321 females (827.38  $\pm$  166.80 ms), F (1, 35) = 14.39, p = .001, whereas the effect of BIS did not reach 322 significance, F (1, 35) = 3.92, p = .056. Besides the earlier found touch type\*expression interaction, no 323 other interactions were found (ps > .25). Further analyses were carried out separately for each gender. The 324 results revealed that BIS, regardless of the expression, predict greater post-touch OR in males, F(1, 20) =325 7.95, p = .011, but not in females (p = .79). In females the effect remained non-significant even if 326 removing the case with extremely low BIS rating, p = .17. No interactions were found between BIS and 327 expression (ps > .49).

## 328 4. DISCUSSION

Recent neuropsychological findings suggest that the emotional context of touch affects the way touch is perceived (Gazzola et al., 2012; Spapé et al., 2015). Inspired by these findings, we investigated whether individual characteristics of the receiver influence the affective modulation of touch perception. In order to do so, we measured how individual differences related to gender and behavioral inhibition sensitivity affected self-reported touch perception and post-touch OR in a VR scenario involving tactile communication. 335 Results revealed that the expressions of the VC modulated touch perception, supporting the 336 earlier findings of affective touch perception. Similarly to Ellingsen et al. (2017), participants evaluated 337 the touch as most pleasing when being touched by a happy VC and least pleasing when anger was shown. 338 Moreover, participants reported the touch as most intense in angry, fearful and happy expression 339 conditions and least intense following sad and neutral expressions. In earlier studies, anger, fear and 340 happiness have been linked to increased arousal and high motivational intensity, whereas sad and neutral 341 stimuli are related to decreased arousal and low motivational intensity (Gable & Harmon-Jones, 2010; 342 Lang et al., 1993). Similarly, in the present study participants rated angry, fearful and happy faces as the most intense expressions. The findings thus suggest that expressions' motivational intensity would 343 344 underlie the modulation of touch intensity ratings.

345 The affective touch perception was likewise apparent in terms of the OR. As previous studies 346 suggested that threatening social cues result in cardiac ORs that are associated with enhanced sensory 347 intake (Bradley, 2009), we expected negative emotions to result in stronger post-touch cardiac ORs. 348 Indeed, the OR to angry and fearful touch was stronger than the OR to happy touch. However, the OR 349 was even more enhanced when sad or neutral expression was displayed. Previous studies have shown that 350 the cardiac OR is also enhanced in response to novel or unexpected stimuli (Bernstein, 1979). Thus, it is 351 possible that the low motivational intensity communicated by expressing sad or neutral states makes a 352 subsequent touch more surprising. In other words, people may use facial cues to anticipate the other 353 person's bodily acts: a passive motivational state (e.g., sadness) does not prepare the receiver for physical 354 contact. If, conversely, physical contact follows, the touch is unexpected and thus requires more 355 elaboration. It should be noted, however, that the effect of expression on touch-related OR was significant 356 only when vibration was used. Although unclear, this effect might have been caused by the more gradual 357 beginning of the pressure stimulus which may have attenuated the OR causing less clear peaks in the IBI 358 waveforms of the pressure trials.

359 Moreover, we suspected that a receiver's characteristics related to tactile communication 360 preferences (i.e., gender and motivational style) would influence the affective touch perception. Earlier 361 studies have shown that especially socially anxious and behaviorally inhibited people avoid physical 362 contact (Wilhelm et al., 2001) and show enhanced sensory processing in response to threatening social cues (Balconi et al., 2012; Gomez & Gomez, 2002). Gender has also been shown to affect both touch 363 preferences and emotional perception (McClure, 2000; Roese et al., 1992). Thus, we assumed that both a 364 365 receiver's gender and BIS sensitivity would influence the affective touch perception. The study confirmed 366 this, although the relationship between gender, BIS and affective touch perception was more complex 367 than expected. That is, BIS sensitivity was associated with higher ratings of touch intensity when high-368 arousal expressions (anger, fear, and happiness) were displayed and stronger touch related ORs regardless 369 of the expression. However, these effects were only present in males. In females, the expression\*BIS 370 interactions vanished after removing the case with extremely low BIS score. Given the relatively small 371 group of females (N=17), it is, however, too early to conclude that only in males the affective touch 372 perception is modulated by recipient's personality.

373 Some earlier findings suggest that the observed interaction could also be due to the fact that a 374 male VC was used. It has been demonstrated, for instance, that cross-sex (male-female) touch usually 375 communicates sexual interest whereas same-sex (male-male) touch is considered as a reminder of 376 receiver's lower social status (Major & Heslin, 1982). Perceiving the touch as a status threat may thus 377 explain the observed differences between males and females. However, as no female VCs were used in 378 the present study, it is impossible to test whether the observed results are due to the gender relation 379 between receiver and sender or only due to the gender of the receiver. Supporting the latter view, men 380 have been shown to use more touch and other dominance-related behaviors (Hall & Friedman, 1999; 381 Summerhayes & Suchner, 1978) and feel more uncomfortable when being touched by a same-sex partner 382 (Floyd, 2000; Roese et al., 1992). It is thus now clear that the gender should be considered as a relational 383 feature rather than receiver's characteristic per se. The present design thus limits the interpretation of the

found gender differences but does not dismiss the general finding that the effect of BIS on affective touch
perception seem to depend on gender. In future, the relational nature of gender should be taken into
account more carefully.

387 Of course, perceiving a simple vibrotactile or pressure stimulus is not necessarily the same as 388 receiving a warm touch from a fellow human being. Thus, one could argue that the obtained findings are 389 only applicable to mediated touch, but not to nonmediated tactile communication. While possible, the 390 accumulated evidence shows that even relatively simple tactile actuators can communicate a wealth of 391 socio-emotional information (Gallace & Spence, 2010). For instance, studies show that mediated touch 392 reliably evokes psychological consequences similar to those found in natural touch: it reduces stress 393 (Takahashi, Mitsuhashi, Murata, Norieda, & Watanabe, 2011), elicits helping behavior (Haans & 394 IJsselsteijn, 2009) and increases generosity (Spapé et al., 2015).

395 Similarly, one could argue that the artificial, virtual character may compromise the external 396 validity of the findings. In particular, it has previously been shown that people feel uncomfortable when interacting with virtual agents that look almost, but not quite, realistically human (Seyama & Nagayama, 397 398 2007). While this "uncanny valley" effect may elicit a generalized unease with the presence of the VC, it 399 is not clear how this can account for the differences between emotional expressions in terms of how they 400 affect touch perception (cf. Cheetham, Suter, & Jäncke, 2011). As it is, the use of VCs in VR has 401 previously been validated (for a review see Fox, Arena, & Bailenson, 2009), with the argument 402 commonly being made that it sidesteps the common trade-off in psychological science between ecological 403 validity and experimental control (Blascovich et al., 2002). Here, we further prove the point by providing 404 the illusion of embodied, affective interpersonal touch without relying on confederates or static, black-405 and-white pictures of emotional expressions. It is also worth noting that similarly to earlier studies 406 utilizing dynamic facial stimuli (Dyck, et al., 2008), the VC's facial expressions were classified correctly 407 in almost 90 % of cases.

408	While we therefore see no fundamental reason why our findings should not be generalizable
409	towards direct interpersonal interaction, it is also clear that the study of individual differences in VR-
410	mediated communication is becoming steadily more important in its own right. Currently a considerable
411	amount of our daily interactions are conducted remotely via social networks and instant messaging.
412	Likewise, the research on how individual differences contribute to our online behavior is constantly
413	increasing (e.g., Nadkarni & Hofmann, 2012; Marshall, Lefringhausen, & Ferenczi, 2015). In recent
414	years, many globally established companies have made big investments in VR technology; Facebook, for
415	instance, has acquired an HMD manufacturer and formed a new group called "Social VR." According to
416	Facebook CEO Mark Zuckerberg, "VR is going to be the most social platform" (Chaykowski, 2016),
417	suggesting that in the future human communication will be further enriched by immersive virtual
418	experiences. Unlike current forms of communication media, virtual reality creates the sense of social and
419	physical presence allowing an illusion of shared physical space (IJsselstein & Riva 2003; Schroeder,
420	2012). Given the embodiment of future online behavior, it becomes increasingly important to understand
421	how individual differences influence the way people act and feel in these new virtual circumstances.
422	In conclusion, the present findings show that sender's emotional signals as well as receiver's
423	motivational style and gender all contribute to the way interpersonal touch is perceived. Male VC's high-
424	intensity emotional expressions intensify the tactile perception especially in males with high BIS
425	sensitivity. We conclude that investigating computer-mediated affective touch brings us one step closer to
426	the intimate aspects of human social life. Examining the interplay of personality, gender and emotional
427	states in the context of interpersonal touch may give us a closer look into the fabric of social interaction
428	and reveal new territories for personality research.

### 430 **5. REFERENCES**

Adams Jr, R. B., Ambady, N., Macrae, C. N., & Kleck, R. E. (2006). Emotional expressions
forecast approach-avoidance behavior. *Motivation and Emotion*, 30, 177-186. doi:10.1007/s11031-0069020-2

- Aron, E. N., Aron, A., & Jagiellowicz, J. (2012). Sensory processing sensitivity a review in the
  light of the evolution of biological responsivity. *Personality and Social Psychology Review*, *16*, 262-282.
  doi:10.1177/1088868311434213
- Balconi, M., Falbo, L., & Conte, V. A. (2012). BIS and BAS correlates with psychophysiological
  and cortical response systems during aversive and appetitive emotional stimuli processing. *Motivation*
- 439 and Emotion, 36, 218-231. doi:10.1007/s11031-011-9244-7
- Bernstein, A. S. (1979). The orienting response as novelty and significance detector: Reply to
  O'Gorman. *Psychophysiology*, 16, 263-273. doi:10.1111/j.1469-8986.1979.tb02989.x
- 442 Blascovich, J., Loomis, J., Beall, A. C., Swinth, K. R., Hoyt, C. L., & Bailenson, J. N. (2002).
- 443 Immersive virtual environment technology as a methodological tool for social psychology. *Psychological*
- 444 Inquiry, 13, 103-124. doi:10.1207/S15327965PLI1302\_01
- 445 Bradley, M. M. (2009). Natural selective attention: Orienting and emotion. *Psychophysiology*, 46,
  446 1-11. doi:10.1111/j.1469-8986.2008.00702.x
- 447 Bradley, M. M., Lang, P. J., & Cuthbert, B. N. (1993). Emotion, novelty, and the startle reflex:
- 448 habituation in humans. *Behavioral neuroscience*, 107, 970-980. doi:10.1037//0735-7044.107.6.970
- 449 Carver, C. S., & White, T. L. (1994). Behavioral inhibition, behavioral activation, and affective
- 450 responses to impending reward and punishment: the BIS/BAS scales. *Journal of personality and social*
- 451 *psychology*, 67, 319-333. doi:10.1037/0022-3514.67.2.319

452	Chaykowski, K. (2016, February 24). Mark Zuckerberg Has A Plan To Bring Facebook Users
453	Into Virtual Reality. Forbes. Retrieved from http:// http://www.forbes.com
454	Cheetham, M., Suter, P., & Jäncke, L. (2011). The human likeness dimension of the "uncanny
455	valley hypothesis": behavioral and functional MRI findings. Frontiers in Human Neuroscience, 5, 10-
456	3389. doi:10.3389/fnhum.2011.00126
457	Crusco, A. H., & Wetzel, C. G. (1984). The midas touch the effects of interpersonal touch on
458	restaurant tipping. Personality and Social Psychology Bulletin, 10, 512-517.
459	doi:10.1177/0146167284104003
460	Ditzen, B., Neumman, I., Bodenmann, G., vonDawans, B., Turner, R.A., Ehlert, U., Heinrichs,
461	M., (2007). Effects of different kinds of couple interaction on cortisol and heart rate responses to stress in
462	women. Psychoneuroendocrinology, 32, 565-574. doi:10.1016/j.psyneuen.2007.03.011
463	Dolinski, D. (2010). Touch, compliance, and homophobia. Journal of Nonverbal Behavior, 34,
464	179-192. doi:10.1007/s10919-010-0090-1
465	Dyck, M., Winbeck, M., Leiberg, S., Chen, Y., Gur, R. C., Mathiak, K., Friesen, W. (2008).
466	Recognition Profile of Emotions in Natural and Virtual Faces. PLoS ONE, 3(11), e3628.
467	http://doi.org/10.1371/journal.pone.0003628
468	Ellingsen, DM., Wessberg, J., Chelnokova, O., Olausson, H., Laeng, B., & Leknes, S. (2014). In
469	touch with your emotions: Oxytocin and touch change social impressions while others' facial expressions
470	can alter touch. Psychoneuroendocrinology, 39, 11-20. doi:10.1016/j.psyneuen.2013.09.017
471	Floyd, K. (2000). Affectionate same-sex touch: The influence of homophobia on observers'
472	perceptions. The Journal of social psychology, 140, 774-788. doi:10.1080/00224540009600516

473	Fowles, D. C. (2000). Electrodermal hyporeactivity and antisocial behavior: does anxiety mediate
474	the relationship?. Journal of affective disorders, 61, 177-189. doi:10.1016/S0165-0327(00)00336-0
475	Fox, J., Arena, D., & Bailenson, J. N. (2009). Virtual reality: A survival guide for the social
476	scientist. Journal of Media Psychology, 21(3), 95-113. doi:10.1027/1864-1105.21.3.95
477	Gable, P., & Harmon-Jones, E. (2010). The motivational dimensional model of affect:
478	Implications for breadth of attention, memory, and cognitive categorisation. Cognition and Emotion, 24,
479	322-337. doi:10.1080/02699930903378305
480	Gallace, A., & Spence, C. (2010). The science of interpersonal touch: an overview. Neuroscience
481	& Biobehavioral Reviews, 34, 246-259. doi:10.1016/j.neubiorev.2008.10.004
482	Gazzola, V., Spezio, M. L., Etzel, J. A., Castelli, F., Adolphs, R., & Keysers, C. (2012). Primary
483	somatosensory cortex discriminates affective significance in social touch. Proceedings of the National
484	Academy of Sciences, 109, E1657-E1666. doi:10.1073/pnas.1113211109
485	Gomez, A., & Gomez, R. (2002). Personality traits of the behavioural approach and inhibition
486	systems: Associations with processing of emotional stimuli. Personality and Individual Differences, 32,
487	1299-1316. doi:10.1016/S0191-8869(01)00119-2
488	Guadagno, R. E., Muscanell, N. L., Okdie, B. M., Burk, N. M., & Ward, T. B. (2011). Even in
489	virtual environments women shop and men build: A social role perspective on Second Life. Computers in
490	Human Behavior, 27, 304-308. doi:10.1016/j.chb.2010.08.008
491	Guéguen, N., & Fischer-Lokou, J. (2003). Another evaluation of touch and helping behavior.
492	Psychological reports, 92, 62-64. doi:10.2466/pr0.2003.92.1.62

493	Gulledge, A. K., Gulledge, M. H., & Stahmannn, R. F. (2003). Romantic physical affection types
494	and relationship satisfaction. The American Journal of Family Therapy, 31, 233-242.
495	doi:10.1080/01926180390201936
496	Haans, A., & Usselsteijn, W. A. (2009). The virtual Midas touch: Helping behavior after a
497	mediated social touch. IEEE Transactions on Haptics, 2, 136-140. doi:10.1109/TOH.2009.20
498	Hall, J. A., & Friedman, G. B. (1999). Status, gender, and nonverbal behavior: A study of
499	structured interactions between employees of a company. Personality and Social Psychology Bulletin, 25,
500	1082-1091. doi:10.1177/01461672992512002
501	Hammick, J. K., & Lee, M. J. (2014). Do shy people feel less communication apprehension
502	online? The effects of virtual reality on the relationship between personality characteristics and
503	communication outcomes. Computers in Human Behavior, 33, 302-310. doi:10.1016/j.chb.2013.01.046
504	IJsselstein, W. & Riva, G. (2003). Being there: The experience of Presence in mediated
505	environments. In G. Riva, F. Davide, & W. A. IJsselstein (eds.), Being there: Concepts, effects and
506	measurements of user Presence in synthetic environments (pp. 3-16). Netherlands, Amsterdam: IOS
507	Press.
508	Knyazev, G. G., Bocharov, A. V., Slobodskaya, H. R., & Ryabichenko, T. I. (2008). Personality-
509	linked biases in perception of emotional facial expressions. Personality and Individual Differences, 44,
510	1093-1104. doi:10.1016/j.paid.2007.11.001
511	Lang, P. J., Greenwald, M. K., Bradley, M. M., & Hamm, A. O. (1993). Looking at pictures:
512	Affective, facial, visceral, and behavioral reactions. Psychophysiology, 30, 261-261. doi:10.1111/j.1469-
513	8986.1993.tb03352.x

514	Loftus, G. R., & Masson, M. E. (1994). Using confidence intervals in within-subject designs.
515	Psychonomic bulletin & review, 1, 476-490. doi:10.3758/BF03210951
516	Major, B., & Heslin, R. (1982). Perceptions of cross-sex and same-sex nonreciprocal touch: It is
517	better to give than to receive. Journal of Nonverbal Behavior, 6, 148-162. doi:10.1007/BF00987064
518	Marsh, A. A., Ambady, N., & Kleck, R. E. (2005). The effects of fear and anger facial
519	expressions on approach-and avoidance-related behaviors. Emotion, 5, 119-124. doi:10.1037/1528-
520	3542.5.1.119
521	Marshall, T. C., Lefringhausen, K., & Ferenczi, N. (2015). The Big Five, self-esteem, and
522	narcissism as predictors of the topics people write about in Facebook status updates. Personality and
523	Individual Differences, 85, 35-40. doi:10.1016/j.paid.2015.04.039
524	McClure, E. B. (2000). A meta-analytic review of sex differences in facial expression processing
525	and their development in infants, children, and adolescents. Psychological bulletin, 126, 424-453.
526	doi:10.1037/0033-2909.126.3.424
527	Montagne, B., Kessels, R. P., Frigerio, E., de Haan, E. H., & Perrett, D. I. (2005). Sex differences
528	in the perception of affective facial expressions: do men really lack emotional sensitivity?. Cognitive
529	Processing, 6, 136-141. doi:10.1007/s10339-005-0050-6
530	Montoya, P., Sitges, C., García-Herrera, M., Izquierdo, R., Truyols, M., Blay, N., & Collado, D.
531	(2005). Abnormal affective modulation of somatosensory brain processing among patients with
532	fibromyalgia. Psychosomatic Medicine, 67, 957-963. doi:0033-3174/05/6706-0957
533	Nadkarni, A., & Hofmann, S. G. (2012). Why do people use Facebook?. Personality and
534	Individual Differences, 52, 243-249. doi:10.1016/j.paid.2011.11.007

535	Phelps, E. A., Ling, S., & Carrasco, M. (2006). Emotion facilitates perception and potentiates the
536	perceptual benefits of attention. Psychological science, 17, 292-299. doi:10.1111/j.1467-
537	9280.2006.01701.x
538	Preacher, K. J., Curran, P. J., & Bauer, D. J. (2006). Computational tools for probing interactions
539	in multiple linear regression, multilevel modeling, and latent curve analysis. Journal of educational and
540	behavioral statistics, 31, 437-448. doi:10.3102/10769986031004437
541	Remland, M. S., Jones, T. S., & Brinkman, H. (1995). Interpersonal distance, body orientation,
542	and touch: Effects of culture, gender, and age. The Journal of social psychology, 135, 281-297.
543	doi:10.1080/00224545.1995.9713958
544	Roese, N. J., Olson, J. M., Borenstein, M. N., Martin, A., & Shores, A. L. (1992). Same-sex
545	touching behavior: The moderating role of homophobic attitudes. Journal of Nonverbal Behavior, 16,
546	249-259. doi:10.1007/BF01462005
547	Schroeder, R. (2002). The social life of avatars: Presence and interaction in shared virtual
548	environments. London: Springer.
549	Sel, A., Forster, B., & Calvo-Merino, B. (2014). The emotional homunculus: ERP evidence for
550	independent somatosensory responses during facial emotional processing. The Journal of Neuroscience,
551	34, 3263-3267. doi:10.1523/JNEUROSCI.0106-13.2014
552	Seyama, J. I., & Nagayama, R. S. (2007). The uncanny valley: Effect of realism on the
553	impression of artificial human faces. Presence, 16, 337-351. doi:10.1162/pres.16.4.337
554	Spapé, M. M., Hoggan, E. E., Jacucci, G., & Ravaja, N. (2015). The meaning of the virtual Midas
555	touch: An ERP study in economic decision making. Psychophysiology, 52, 378-387.
556	doi:10.1111/psyp.12361

557	Smolewska, K. A., McCabe, S. B., & Woody, E. Z. (2006). A psychometric evaluation of the
558	Highly Sensitive Person Scale: The components of sensory-processing sensitivity and their relation to the
559	BIS/BAS and "Big Five." Personality and Individual Differences, 40, 1269-1279.
560	doi:10.1016/j.paid.2005.09.022
561	Summerhayes, D. L., & Suchner, R. W. (1978). Power implications of touch in male-Female
562	relationships. Sex Roles, 4, 103-110. doi:10.1007/BF00288381
563	Sussman, N. M., & Rosenfeld, H. M. (1978). Touch, justification, and sex: Influences on the
564	aversiveness of spatial violations. The Journal of Social Psychology, 106, 215-225.
565	doi:10.1080/00224545.1978.9924173
566 567	Tabachnick, B. G., & Fidell, L. S. (2007). Using multivariate statistics (5th ed.). Boston: Allyn & Bacon
568	Takahashi, K., Mitsuhashi, H., Murata, K., Norieda, S., & Watanabe, K. (2011, September).
568 569	Takahashi, K., Mitsuhashi, H., Murata, K., Norieda, S., & Watanabe, K. (2011, September). Improving shared experiences by haptic telecommunication. In <i>Biometrics and Kansei Engineering</i>
569	Improving shared experiences by haptic telecommunication. In Biometrics and Kansei Engineering
569 570	Improving shared experiences by haptic telecommunication. In <i>Biometrics and Kansei Engineering</i> ( <i>ICBAKE</i> ), 2011 International Conference (pp. 210-215). IEEE. doi:10.1109/ICBAKE.2011.19
569 570 571	Improving shared experiences by haptic telecommunication. In <i>Biometrics and Kansei Engineering</i> ( <i>ICBAKE</i> ), 2011 International Conference (pp. 210-215). IEEE. doi:10.1109/ICBAKE.2011.19 Vuilleumier, P. (2005). How brains beware: neural mechanisms of emotional attention. <i>Trends in</i>
569 570 571 572	Improving shared experiences by haptic telecommunication. In <i>Biometrics and Kansei Engineering</i> ( <i>ICBAKE</i> ), 2011 International Conference (pp. 210-215). IEEE. doi:10.1109/ICBAKE.2011.19 Vuilleumier, P. (2005). How brains beware: neural mechanisms of emotional attention. <i>Trends in</i> <i>cognitive sciences</i> , 9, 585-594. doi:10.1016/j.tics.2005.10.011
<ul><li>569</li><li>570</li><li>571</li><li>572</li><li>573</li></ul>	<ul> <li>Improving shared experiences by haptic telecommunication. In <i>Biometrics and Kansei Engineering</i> (<i>ICBAKE</i>), 2011 International Conference (pp. 210-215). IEEE. doi:10.1109/ICBAKE.2011.19</li> <li>Vuilleumier, P. (2005). How brains beware: neural mechanisms of emotional attention. <i>Trends in</i> cognitive sciences, 9, 585-594. doi:10.1016/j.tics.2005.10.011</li> <li>Vuilleumier, P., &amp; Pourtois, G. (2007). Distributed and interactive brain mechanisms during</li> </ul>
<ul> <li>569</li> <li>570</li> <li>571</li> <li>572</li> <li>573</li> <li>574</li> </ul>	<ul> <li>Improving shared experiences by haptic telecommunication. In <i>Biometrics and Kansei Engineering</i> (<i>ICBAKE</i>), 2011 International Conference (pp. 210-215). IEEE. doi:10.1109/ICBAKE.2011.19</li> <li>Vuilleumier, P. (2005). How brains beware: neural mechanisms of emotional attention. <i>Trends in</i> cognitive sciences, 9, 585-594. doi:10.1016/j.tics.2005.10.011</li> <li>Vuilleumier, P., &amp; Pourtois, G. (2007). Distributed and interactive brain mechanisms during emotion face perception: evidence from functional neuroimaging. <i>Neuropsychologia</i>, 45, 174-194.</li> </ul>
<ul> <li>569</li> <li>570</li> <li>571</li> <li>572</li> <li>573</li> <li>574</li> <li>575</li> </ul>	Improving shared experiences by haptic telecommunication. In <i>Biometrics and Kansei Engineering</i> ( <i>ICBAKE</i> ), 2011 International Conference (pp. 210-215). IEEE. doi:10.1109/ICBAKE.2011.19 Vuilleumier, P. (2005). How brains beware: neural mechanisms of emotional attention. <i>Trends in</i> cognitive sciences, 9, 585-594. doi:10.1016/j.tics.2005.10.011 Vuilleumier, P., & Pourtois, G. (2007). Distributed and interactive brain mechanisms during emotion face perception: evidence from functional neuroimaging. <i>Neuropsychologia</i> , 45, 174-194. doi:10.1016/j.neuropsychologia.2006.06.003

Wilhelm, F. H., Kochar, A. S., Roth, W. T., & Gross, J. J. (2001). Social anxiety and response to
touch: incongruence between self-evaluative and physiological reactions. *Biological psychology*, 58, 181202. doi:10.1016/S0301-0511(01)00113-2